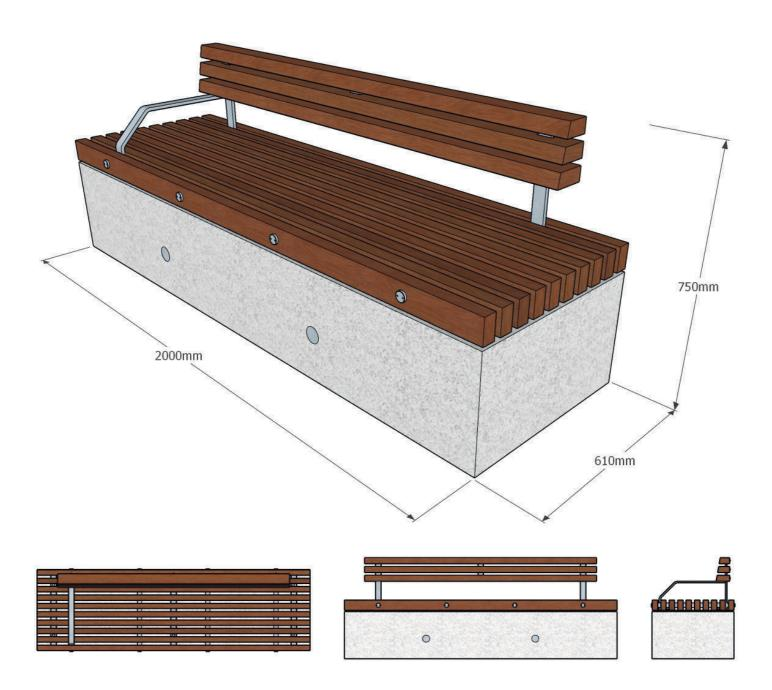
FACTORY FURNITURE



Soca Concrete Seat (2m & 3m)

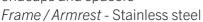
TECHNICAL SHEET





Composition

Slats - FSC® certified hardwood with aluminium endcaps and spacers



Base - Exposed aggregate concrete (Limestone; Yellow granite; Blue granite; Black granite (Top L to Bot R) effects available

Finishes

Timber - Untreated sanded finish as standard Stainless steel - Satin polished finish Concrete - Sealed (waterproofed and anti-graffiti)

Dimensions

Metric L - 2000mm | W - 610mm | H - 750mm Imperial L - 6' 61/2" | W - 2' 0" | H - 2' 51/2"

Approx weight

1067kg

Foundation

1 no. pad 2100 x 700 x 400 mm in C20 concrete (recommendation only)

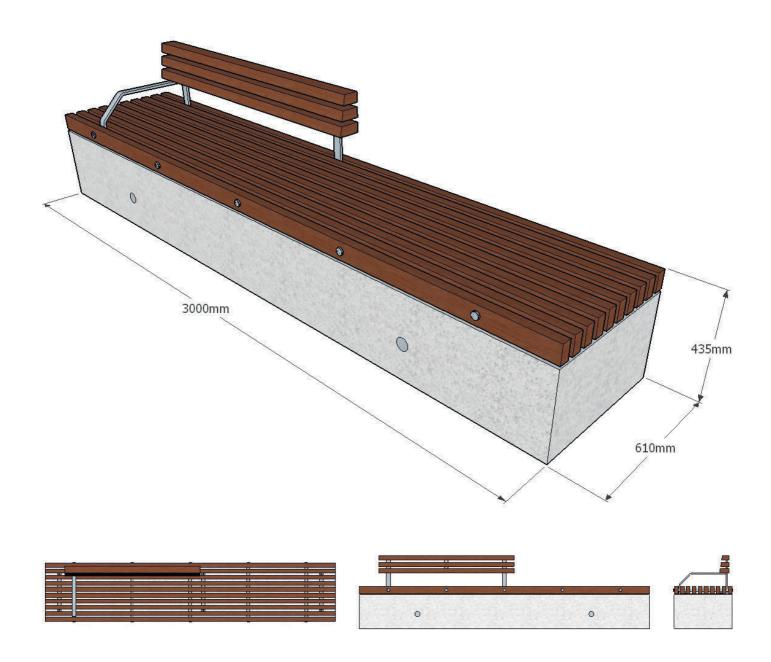
Handling

Please observe health & safety lifting guidelines. A forklift or crane will be required for off-loading and positioning of this product **Lifting eyes not supplied**

Maintenance

Depends on usage and position. All elements will require cleaning annually. Stainless steel and concrete require no maintenance.





Composition

Slats - FSC® certified hardwood with aluminium endcaps and spacers Frame / Armrest - Stainless steel



Base - Exposed aggregate concrete (Limestone; Yellow granite; Blue granite; Black granite (Top L to Bot R) effects available

Finishes

Timber - Untreated sanded finish as standard Stainless steel - Satin polished finish Concrete - Sealed (waterproofed and anti-graffiti)

Dimensions

Metric L - 3000mm | W - 610mm | H - 750mm | mperial L - 9' 10" | W - 2' 0" | H - 2' 5½"

Approx weight

1582kg

Foundation

1 no. pad 3100 x 700 x 400 mm in C20 concrete ($recommendation\ only$)

Handling

Please observe health & safety lifting guidelines. A forklift or crane will be required for off-loading and positioning of this product **Lifting eyes not supplied**

Maintenance

Depends on usage and position. All elements will require cleaning annually. Stainless steel and concrete require no maintenance

